





## Westbourne Grove, W2 £700 pw



A bright and spacious two double bedroom split level apartment boasting an extensive roof terrace with panoramic views across the capital.

A bright and spacious two double bedroom split level apartment boasting an extensive roof terrace with panoramic views across the capital.

Ideally situated in the heart of Notting Hill, the property is in excellent reach for the amenities of the area with its stylish boutiques and cafés. Notting Hill is well linked with public transport with Notting Hill Gate Underground station (Central, Circle & Distrist) within walking distance and also Westbourne Park Underground station close by (Hammersmith & City line)

Kensington Gardens and Hyde Park are also easily accessible.







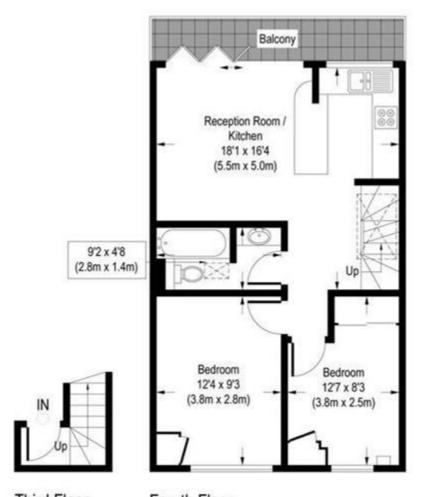









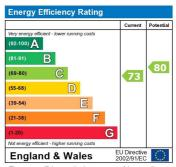






Third Floor Fourth Floor Fifth Floor





The energy efficiency rating is a measure of the overall efficiency of a home. The higher the rating the more energy efficient the home is and the lower the fuel bills will be.